

DAVAO REGION INFLATION RATE FOR THE BOTTOM 30% INCOME HOUSEHOLDS MAY 2024 (2018=100)



DID YOU KNOW?

DATE PUBLISHED: 06 JUNE 2024

REFERENCE NO.: INF-24RSSO11-036



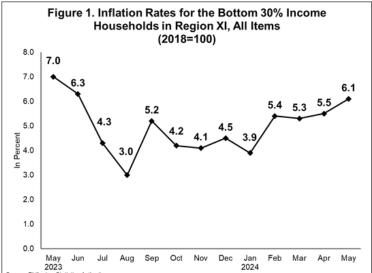


The regional inflation for the bottom 30% income household increased to 6.1 percent in May 2024, from 5.5 percent in April 2024.



129.8 CPI

In May 2024, the CPI for the bottom 30% income household posted at 129.8.



How does the PSA compile the CPI for the bottom 30% income households?

The CPI for the bottom 30% income households is compiled by the PSA to measure the changes of prices commodities commonly purchased by the families that belong to the bottom 30% income decile.

INFLATION RATE

is the annual rate of change or the yearon-year change in the CONSUMER PRICE **INDEX (CPI)** expressed in percent.

CPI

is an indicator of the change in the average retail prices of a fixed basket of goods and services commonly purchased households relative to a base year.

INFLATION RATE (%) AND CPI BY COMMODITY GROUP, DAVAO REGION



11.0% 130.8

Food and Non-Alcoholic Beverages



5.1% 186.6

Alcoholic Beverages



121.6 Clothing and Footwear

4.6%



Housing, Water, Electricity, Gas, and Other Fuels



123.0 Furnishing, Household Equipment and Routine

3.3%

2.4% 134.1

Health



4.4% 131.9

Transport



-0.2% 102.5

Information



8.7

Recreation, Sport and



3.9% 116.6

Education Services



122.4

127.1 Restaurants and Accommodation Services



-0.1% 147.0

Financial Services

3.6% 123.0

Personal Care, and Miscellaneous Goods and Services



INCREASE





NO CHANGE

AS COMPARED TO APRIL 2024 INFLATION

INFLATION RATE (%) AND CPI BY SELECTED FOOD GROUP, DAVAO REGION







Fish and Other Seafood



1.6% 132.4

Milk. Other Dairy Products, and Eggs









CPD/MILCHI/



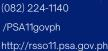
SOURCE: SURVEY OF RETAIL PRICES OF COMMODITIES FOR CONSUMER PRICE INDEX, PHILIPPINE STATISTICS AUTHORITY ICONS: FLATICON.COM

APPROVED FOR RELEASE: raligaly ANTHONY B. GALES RANDOI PH Officer-In Regional istical s Office 11









rsso11socd@psa.gov.ph







DAVAO REGION INFLATION RATE FOR THE BOTTOM 30% INCOME HOUSEHOLDS MAY 2024 (2018=100)



DATE PUBLISHED: 06 JUNE 2024

REFERENCE NO.: INF-24RSSO11-037



INFLATION FOR THE BOTTOM 30% INCOME HOUSEHOLD

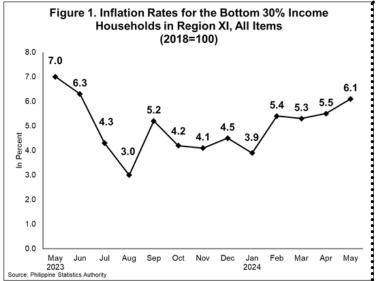


Ang inflation para sa bottom 30% income household ng rehiyon ay tumaas ng 6.1 porsiyento noong Mayo 2024, mula 5.5 porsiyento noong Abril 2024.



129.8 CPI

Noong Mayo 2024, ang CPI para sa bottom 30% income household ng rehiyon ay naitala sa 129.8.



Paano tinitipon ng PSA ang CPI para sa mga sambahayan na may pinakamababang

Ang CPI para sa pinakamababang 30% na kita na mga sambahayan ay pinagsama-sama ng PSA upang sukatin ang mga pagbabago sa mga presyo ng mga bilihin na karaniwang binibili ng mga pamilyang kabilang sa ilalim ng 30% na decile ng kita.

INFLATION RATE

ay ang taunang rate ng pagbabago o ang taunang pagbabago sa CONSUMER PRICE INDEX (CPI).

CPI

ay tanda ng pagbabago ng kabuuang presyo ng isang basket ng mga produkto at serbisyo na karaniwang binibili ng isang sambahayan (household) sa isang taon kumpara sa presyo nito sa itinakdang taon (base year).

INFLATION RATE (%) AND CPI BY COMMODITY GROUP, DAVAO REGION



11.0% 130.8

Food and Non-Alcoholic



5.1% 186.6

Alcoholic Beverages and Tobacco



121.6 Clothing and Footwear

4.6%



Housing, Water, Electricity, Gas, and Other Fuels

122.4



123.0 Furnishing, Household Equipment and Routine

3.3%



Health



4.4% 131.9

Transport



-0.2% 102.5

Information



8.7





3.9% 116.6

Education Services



Restaurants and Accommodation Services



-0.1% 147.0

Financial Services

Personal Care, and Miscellaneous Goods and Services

3.6%

123.0



TUMAAS



BUMABA



WALANG PAGBABAGO

*KUMPARA SA INFLATION NOONG ABRIL 2024 INFLATION

INFLATION RATE (%) AND CPI BY SELECTED FOOD GROUP, DAVAO REGION





















SOURCE: SURVEY OF RETAIL PRICES OF COMMODITIES FOR CONSUMER PRICE INDEX. PHILIPPINE STATISTICS AUTHORITY ICONS: FLATICON.COM

APPROVED FOR RELEASE:

rallall RANDOLPH ANTHONY **GALES** Officer-In Charge
Regional Statistical Services Office 11 CPD/MILCHI/KA



REPUBLIC OF THE PHILIPPINES Philippine Statistics Authority REGIONAL STATISTICAL SERVICES OFFICE - DAVAO REGION Ango Building, Cabaguio Avenue, Davao City





rsso11@psa.gov.ph

rsso11socd@psa.gov.ph



