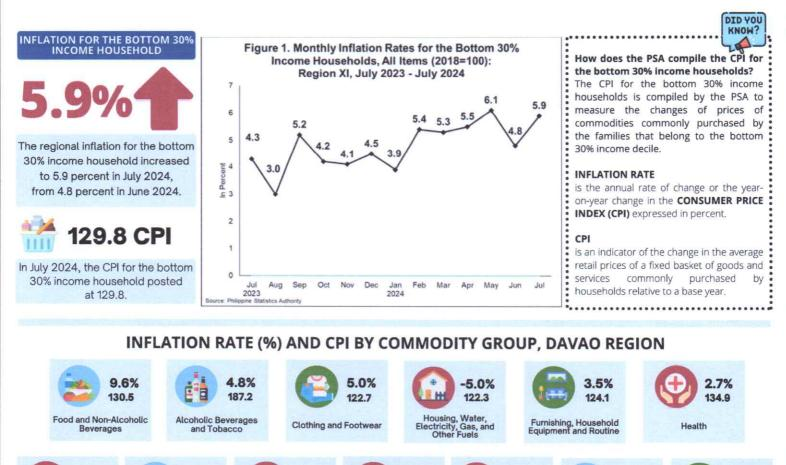
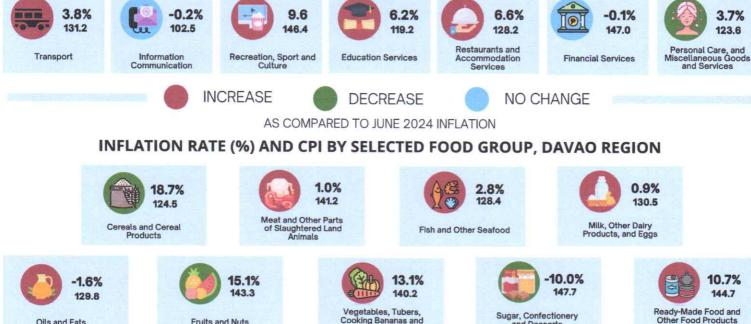


## **DAVAO REGION INFLATION RATE** FOR THE BOTTOM 30% INCOME HOUSEHOLDS JULY 2024 (2018=100)

DATE PUBLISHED: 07 AUGUST 2024

## REFERENCE NO.: INF-24RSSO11-049





Cooking Bananas and Pulses

0

f X

 $\bigtriangledown$ 

SOURCE: SURVEY OF RETAIL PRICES OF COMMODITIES FOR CONSUMER PRICE INDEX, PHILIPPINE STATISTICS AUTHORITY ICONS: FLATICON.COM

Fruits and Nuts

**Oils and Fats** 

0



MLCM/KA

and Desserts



Certificate No. PH QM5 24 93 0203 - 0 BACONG PILIPINAS

AUG 0 7 2024 Her Statistical Specialist) icer-In-Charge

Officer-In-Charge Regional Statistical Services Office 11

APPROVED FOR RELEASE:

NEC

ISO 9001

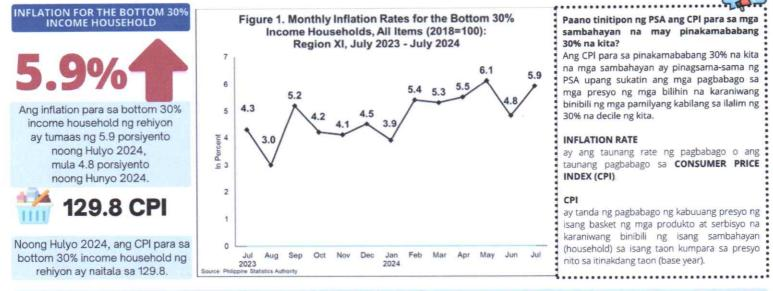


## **DAVAO REGION INFLATION RATE** FOR THE BOTTOM 30% INCOME HOUSEHOLDS IULY 2024 (2018=100)

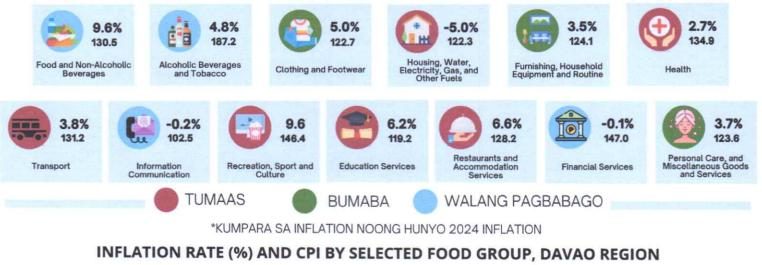
DATE PUBLISHED: 07 AUGUST 2024

## REFERENCE NO.: INF-24RSSO11-050





INFLATION RATE (%) AND CPI BY COMMODITY GROUP, DAVAO REGION



1.0% 18.7% 2.8% 0.9% 141.2 128.4 130.5 124.5 Meat and Other Parts Cereals and Cereal Products Milk, Other Dairy Products, and Eggs of Slaughtered Land Animals Fish and Other Seafood -1.6% 10.0% 15.1% 13.1% 10.7% 143.3 140.2 147.7 144.7 129.8 getables, Tubers, Ready-Made Food and Sugar, Confectionery **Oils and Fats** Fruits and Nuts Cooking Bananas and Pulses Other Food Products N.E.C. and Desserts SOURCE: SURVEY OF RETAIL PRICES OF COMMODITIES FOR CONSUMER PRICE INDEX, PHILIPPINE STATISTICS AUTHORITY APPROVED FOR RELEASE: ICONS: FLATICON.COM AUG N 7 2024 AUG U / 2024 RANDOLPHANTHONY B. GALES (Chief Statistical Specialist) Officer-In-Charge Regional Statistical Services Office 11 MLCM/MAA 0 fX

PHILIPPINE STATISTICS AUTHORITY REGIONAL STATISTICAL SERVICES OFFICE – DAVAO REGION 0

- $\checkmark$



ISO 9001