

year.

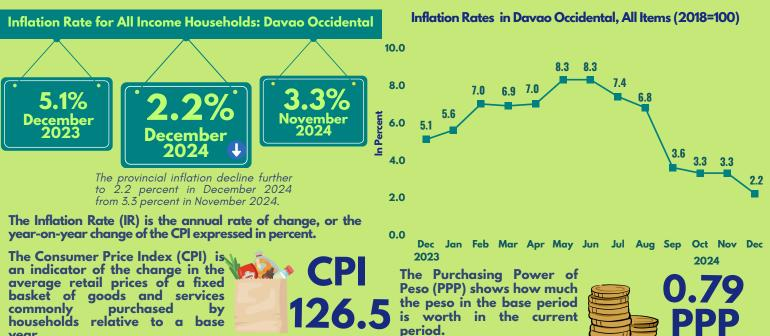
45.2

30.8

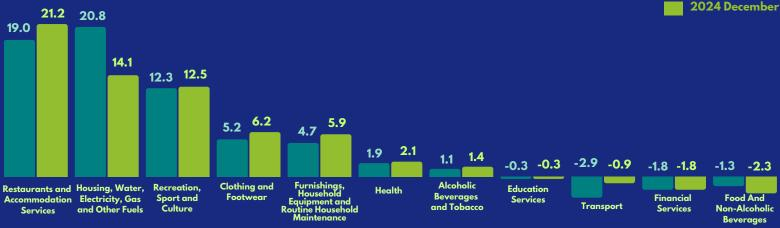
Oils and fats

DAVAO OCCIDENTAL For All Income Households **DECEMBER 2024 (2018=100**



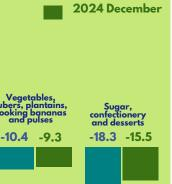






Inflation Rates (%) by Commodity Group





2024 November

Approved for Release:

4.8

JESSIE A. MADULIN

Cereals and cereal products

-9.0

-5.3

Chief Statistical Specialist PSA - Davao Occidental

Baby E.C. Bldg. 3, National Highway, Poblacion, Malita, Davao Occiddental

Source: Retail Price Survey of Commodities for the Generation of Consumer Price Index, Philippine Statistics Authority

11.5

Ready-made food and other food

products n.e.c.

9.4

6.5

Fish and other

seafood

5.2

9.4

Fruit and nuts

11.1





2.5

Meat and other parts of slaughtered land animals

