

DAVAO DE ORO



INFLATION FOR BOTTOM 30% INCOME HOUSEHOLDS: JULY 2024

Reference No.: IG-241182-037

Consumer Price Index (CPI) - is a measure of the changes in the average price level of goods and services that most people buy for their day-to-day consumption. It measures the composite change in the consumer prices of various commodities overtime.

Inflation Rate (IR) - is the annual rate of exchange of the CPI expressed in percent.

Note: The CPI for the bottom 30% income households is compiled by the PSA to measure the changes of prices of commodities commonly purchased by the families that belong to the bottom 30% income decile. (Based on the "relative poverty" concept, a household whose per capita income falls below the bottom 30% of the cumulative per capita distribution belongs to the low-income group.

INFLATION RATE (IR)

6.2%

INFLATION FOR LOW-INCOME HOUSEHOLDS IN DAVAO DE ORO INCREASED IN JULY 2024.



CONSUMER PRICE INDEX (CPI)

129.9

CPI All Items 2018=100

This implies that a typical **low-income household** in Davao de Oro needs **1,299 pesos** in **July 2024** to **purchase** a basket of goods and services worth **1,000 pesos** in **2018**.

TOP 3 COMMODITIES WITH HIGHEST CONTRIBUTION TO JULY 2024 LOW-INCOME INFLATION TREND



Food and Non-Alcoholic Beverages 49.2%



Housing, Water, Electricity, Gas and Other Fuels

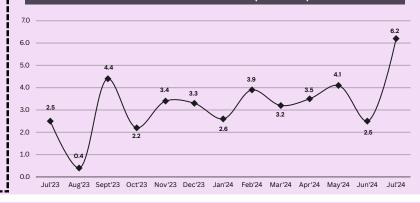
41.5%



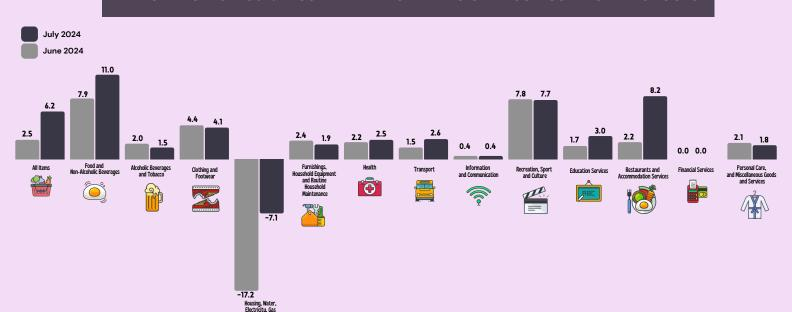
Restaurants and Accommodation Services

6.8%

BOTTOM 30% INCOME HOUSEHOLDS' INFLATION RATES: JULY 2023 - JULY 2024 (2018=100)




ANNUAL BOTTOM 30% INCOME INFLATION RATES OF MAJOR COMMODITY GROUPS



Source: Philippine Statistics Authority, Survey on Retail Prices of Commodities









Call us on: (084) 817-0347 (084) 817-0172 ABRAHAM ENRICO SCULAY, JR.
Chief Seatistical Specialist