

## **DAVAO REGION INFLATION RATE FOR THE BOTTOM 30% INCOME HOUSEHOLDS** AUGUST 2024 (2018=100)



DID YOU KNOW?

DATE PUBLISHED: 09 SEPTEMBER 2024

REFERENCE NO.: INF-24RSSO11-054

## INFLATION FOR THE BOTTOM 30% INCOME HOUSEHOLD

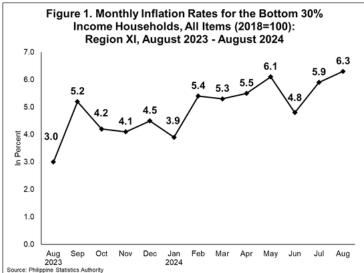


The regional inflation for the bottom 30% income household increased to 6.3 percent in August 2024, from 5.9 percent in July 2024.



130.0 CPI

In August 2024, the CPI for the bottom 30% income household posted at 130.0.



### How does the PSA compile the CPI for the bottom 30% income households?

The CPI for the bottom 30% income households is compiled by the PSA to measure the changes of prices commodities commonly purchased by the families that belong to the bottom 30% income decile.

#### INFLATION RATE

is the annual rate of change or the yearon-year change in the CONSUMER PRICE INDEX (CPI) expressed in percent.

### CPI

is an indicator of the change in the average retail prices of a fixed basket of goods and commonly purchased services households relative to a base year.

### INFLATION RATE (%) AND CPI BY COMMODITY GROUP, DAVAO REGION



7.7% 130.6

Food and Non-Alcoholic Beverages



4.2% 187.3

Alcoholic Beverages



122.8 Clothing and Footwear

4.4%



123.8 Housing, Water, Electricity, Gas, and Other Fuels

6.9%

Furnishing, Household Equipment and Routine

Health



-0.8%129.0

Transport



102.7

Information



9.3

Recreation, Sport and



119.8

**Education Services** 



Restaurants and Accommodation Services



3.2%

124.4

-0.1%

**Financial Services** 

Personal Care, and Miscellaneous Goods and Services

3.2%

3.2%

135.0



**INCREASE** 





NO CHANGE

AS COMPARED TO JULY 2024 INFLATION

### INFLATION RATE (%) AND CPI BY SELECTED FOOD GROUP, DAVAO REGION





12.5%

Fruits and Nuts







127.9

-0.2%

Fish and Other Seafood



3.4% 132.6

Milk. Other Dairy Products, and Eggs







136.7

6.5%

Vegetables, Tubers, Cooking Bananas and Pulses







APPROVED FOR RELEASE:

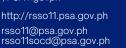
talyay RANDOLPH ANTHONY B. GALES (Chief Statistical Specialist)
Officer-In-Offiarge
Regional Statistical Services Office 11

SOURCE: SURVEY OF RETAIL PRICES OF COMMODITIES FOR CONSUMER PRICE INDEX, PHILIPPINE STATISTICS AUTHORITY ICONS: FLATICON.COM















# **DAVAO REGION INFLATION RATE FOR THE BOTTOM 30% INCOME HOUSEHOLDS** AUGUST 2024 (2018=100)



DATE PUBLISHED: 09 SEPTEMBER 2024

REFERENCE NO.: INF-24RSSO11-055



## INFLATION FOR THE BOTTOM 30% INCOME HOUSEHOLD

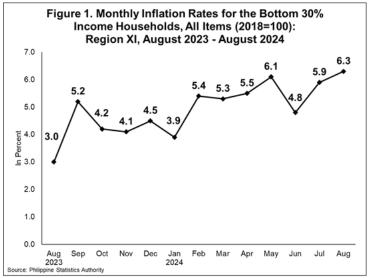


Ang inflation para sa bottom 30% income household ng rehiyon ay tumaas ng 6.3 porsiyento noong Agosto 2024, mula 5.9 porsiyento noong Hulyo 2024.



### 130.0 CPI

Noong Agosto 2024, ang CPI para sa bottom 30% income household ng rehiyon ay naitala sa 130.0.



#### Paano tinitipon ng PSA ang CPI para sa mga sambahayan na may pinakamababang 30% na kita?

Ang CPI para sa pinakamababang 30% na kita na mga sambahayan ay pinagsama-sama ng PSA upang sukatin ang mga pagbabago sa mga presyo ng mga bilihin na karaniwang binibili ng mga pamilyang kabilang sa ilalim ng 30% na decile ng kita.

#### **INFLATION RATE**

ay ang taunang rate ng pagbabago o ang taunang pagbabago sa CONSUMER PRICE INDEX (CPI).

#### CPI

ay tanda ng pagbabago ng kabuuang presyo ng isang basket ng mga produkto at serbisyo na karaniwang binibili ng isang sambahayan (household) sa isang taon kumpara sa presyo nito sa itinakdang taon (base year).

### INFLATION RATE (%) AND CPI BY COMMODITY GROUP, DAVAO REGION



7.7% 130.6

Food and Non-Alcoholic



4.2% 187.3

Alcoholic Beverages and Tobacco



122.8 Clothing and Footwear

4.4%



6.9% 123.8

Housing, Water, Electricity, Gas, and Other Fuels



3.2% 124.4

Furnishing, Household Equipment and Routine



Health



Transport



0.1% 102.7

Information



9.3

Recreation, Sport and



119.8

**Education Services** 



Restaurants and Accommodation Services



-0.1%

**Financial Services** 

Personal Care, and Miscellaneous Goods and Services

3.2%





**BUMABA** 



WALANG PAGBABAGO

\*KUMPARA SA INFLATION NOONG HULYO 2024 INFLATION

### INFLATION RATE (%) AND CPI BY SELECTED FOOD GROUP, DAVAO REGION





1.4% 140.9

of Slaughtered Land Animals



Fish and Other Seafood



3.4% 132.6

Milk. Other Dairy







6.5% 136.7

Vegetables, Tubers, Cooking Bananas and Pulses



Sugar, Confectionery



SOURCE: SURVEY OF RETAIL PRICES OF COMMODITIES FOR CONSUMER PRICE INDEX. PHILIPPINE STATISTICS AUTHORITY ICONS: FLATICON.COM

### APPROVED FOR RELEASE:

ralyay RANDOLPH ANTHONY B. GALES (Chief Statistical Specialist)
Officer-In Charge
Regional Statistical Services Office 11



REPUBLIC OF THE PHILIPPINES Philippine Statistics Authority REGIONAL STATISTICAL SERVICES OFFICE - DAVAO REGION Ango Building, Cabaguio Avenue, Davao City



(082) 224-1140 /PSA11govph

